## **Connecting sets X-Y**

for adjustable slide units GN 900

## SPECIFICATION

Aluminium anodized, natural colour Socket head cap screws DIN 912 Stainless Steel

## INFORMATION

With connecting sets GN 900.2 two adjustable slide units GN 900 (see page 668) can be combined to produce an X-Y axis configuration.

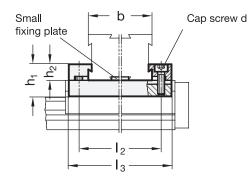
This combination is achieved with a clamping system which eliminates the use of any kind of fixing holes in the slide.

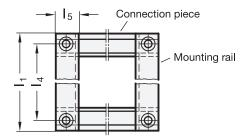
The stationary base of the second adjustable slide unit is clamped on to the slide of the first unit to give the X-Y configuration. The slides on both units together give the X-Y movement.

The small fixing plate serves for the  $90^\circ$  alignment and fine adjustment of the XY-axis configuration.

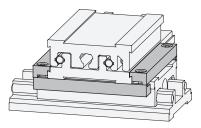
All parts required to make up a set are included.







Mounting example



## GN 900.2

Description	b Size of the slide	11	d	hı	h2	12	13	14	15	۵'۵
GN 900.2-30-41	30	41	M 2.5	8.4	4.2	35.4	41	35.4	6.5	12
GN 900.2-50-67	50	67	М З	14	7	58	67	58	10	49
GN 900.2-80-105	80	105	M 4	25	12.5	92	105	92	14.5	186
GN 900.2-120-145	120	145	M 5	27.6	13.8	131.8	145	131.8	14.5	323

ELESA and GANTER models all rights reserved in accordance with the law. Always mention the source when reproducing our drawings.

